

# Surface Mounted Step Light


Project: Location:

Catalog #: Quantity:

### **Features**

Teslyte WR-ET Series is a contemporary and stylish square surface mounted step light that features two types of baffles: smooth and stepped. The WR-ET step light is designed to provide exceptional illumination and performance and its minimalist and inconspicuous shape blends into the surroundings making it the ideal choice for illuminate and enhance building's exteriors, interiors, and stairs.

- Housing:
  - Die casting aluminum face plate and housing.
  - Stepped or smooth faceplates.
  - Stainless steel screws and mounting plate.
  - Imported silicon rubber ring.
- Finish:
  - Powder coat finish that provides superior resistance to corrosion and weathering.
- Lens:
  - o High intensity tempered glass.
- Optics:
  - High power led 3-step MacAdam Ellipse
  - Optics are engineered for superior field-to-beam ratio.
- LEDs:
  - o Integral highly efficient LED module and driver.
  - Input Voltage: 120 277 V<sub>AC</sub>
- Applications:
  - o Suitable for outdoor and indoor for Residential or Commercial
- Mounting: wall mount
- Ratings:
  - o Suitable for wet locations. IP 65.
  - o 5-year warranty





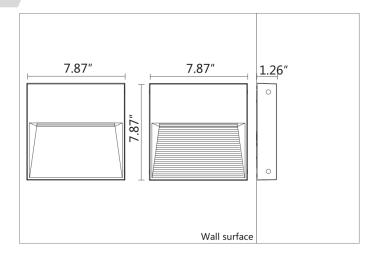
#### **Ordering Information** CCT (K) Product code Power Ra Baffle Finish Optional WR-ET2004 C12 80 C12 - 12W 80 - Ra80 SM - Smooth 3 - 3000K B - Black M - Marine ambient 4 - 4000K ST - Stepped W - White corrosion resistance 6 - 6000K DMG - 0-10V Dimming **G** - Gray **Z** - Mineral **Bronze**

S - Silver

Note: Fixtures must be grounded in accordance with national, state, and/or local electrical codes. Failure to do so may result in serious personal injury

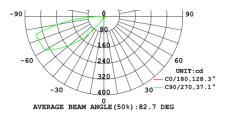


## **Mechanical Dimensions**



### Photometric

ET2004-C12-3-80-SM-B LED luminous flux: Luminaire flux: 327lm



ET2004-C12-3-80-ST-B LED luminous flux: Luminaire flux: 327lm

