

Wall Recessed Step Light

Project:

Location:

Catalog #:

Quantity:

Features

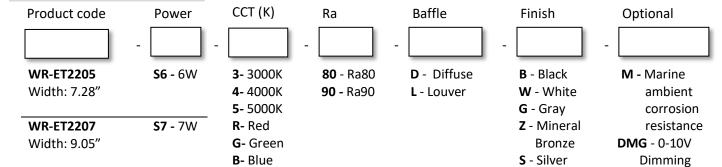
Teslyte WR-ET Series is a compact and inconspicuous recessed step light that direct light downward, minimize uplight. Two types of faceplates available: diffuse and louver. The WR-ET recessed step light is ideal for illuminating pathways, and indoor or outdoor steps.

- Housing:
 - Die-casting aluminum housing
 - Die-casting aluminum faceplate
 - Silicone rubber gasket
- LEDs
 - o Integral highly efficient SMD LED module and driver
- Optical Lens:
 - Polycarbonate diffuse lens
 - o Two types of faceplates: Diffuse and Louver
- Finish:
 - Powder coat finish that provides superior resistance to corrosion and weathering.
- Application:
 - o Pathways, indoor and outdoor stairs
- Warranty:
 - o IP65
- 3 years warranty





Ordering Information



WR-ET2209 S8 - 8W

Width: 10.23"

Input Voltage: 100-277Vac

Note: Fixtures must be grounded in accordance with national, state, and/or local electrical codes. Failure to do so may result in serious personal injury





Options and Accessories

Diffuse

Louver

Faceplate Options





Mechanical Dimensions

